

Modular Cooking Range Line thermaline 80 - Sink unit on closed base, 1 Side, H=700

ITEM #	
MODEL #	
NAME #	
SIS #	
AIA#	



588213 (MAZAGAD3OO)

Sink Unit on Closed Base, one-side operated

Short Form Specification

Item No.

Sink unit on closed base, with a large stainless steel tap, constructed according to DIN 18860_2 with 20 mm drop nose top and 70 mm recessed plinth. Internal frame for heavy duty sturdiness in stainless steel. 2 mm top in 1.4301 (AISI 304). Flat surface construction, easily cleanable. THERMODUL connection system enables seamless worktop when units are connected and avoids soil penetrating.

IPX5 water resistant certification.

Configuration: Freestanding, one-side operated.

Main Features

- Large stainless steel tap.
- All major components may be easily accessed from the front.
- THERMODUL connection system creates a seamless work top when units are connected to each other thus avoiding soil penetrating vital components and facilitating the removal of units in case of replacement or service.

Construction

- IPX5 water resistance certification.
- Fitted on a closed base.
- 2 mm top in 1.4301 (AISI 304).
- Unit constructed according to DIN 18860_2 with 20 mm drop nose top and 70 mm recessed plinth.
- Flat surface construction with minimal hidden areas to easily clean all surfaces
- Internal frame for heavy duty sturdiness in stainless steel.

APPROVAL:



Modular Cooking Range Line thermaline 80 - Sink unit on closed base, 1 Side, H=700

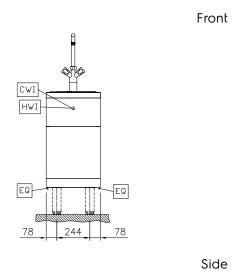
Water:

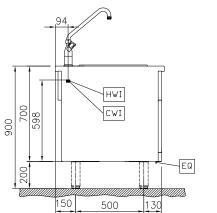
Inlet water line size:

588213 (MAZAGAD3OO) 3/4" Drain line size: Incoming Cold/hot Water line 3/4" size:

Key Information:

External dimensions, Width: 400 mm External dimensions, Depth: 800 mm External dimensions, Height: 700 mm Net weight: 28 kg



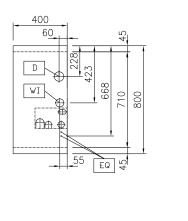


CWI1 = Cold Water inlet 1 (cleaning)

Drain

Hot water inlet









Modular Cooking Range Line thermaline 80 - Sink unit on closed base, 1 Side, H=700

Optional Accessories	DVIC 010500	combination with side shelf, for	
Connecting rail kit, 800mmStainless steel side panel, 800x700mm, freestanding	PNC 912500 PNC 912509	combination with side shelf, for	
 Portioning shelf, 400mm width Portioning shelf, 400mm width Folding shelf, 300x800mm Folding shelf, 400x800mm Fixed side shelf, 200x800mm 	PNC 912522 PNC 912552 PNC 912577 PNC 912578 PNC 912583	 back-to-back installation, right Stainless steel dividing panel, 800x700mm, (it should only be used between Electrolux Professional thermaline Modular 80 and thermaline C80) 	
 Fixed side shelf, 300x800mm Fixed side shelf, 400x800mm Stainless steel front kicking strip, 400mm width Stainless steel side kicking strip 	PNC 912584 PNC 912585 PNC 912630 PNC 912655	Stainless steel side panel, 800x700mm, flush-fitting (it should only be used against the wall, against a niche and in between Electrolux Professional thermaline and ProThermetic appliances and	
left and right, freestanding, 800mm width Stainless steel side kicking strip left and right, back-to-back, 1610mm width	PNC 912661	external appliances - provided that these have at least the same dimensions)	
Stainless steel plinth, freestanding, 400mm width	PNC 912859		
 Connecting rail kit: modular 80 (on the left) to ProThermetic tilting (on the right), ProThermetic stationary (on the left) to ProThermetic (on the right) 	PNC 912971		
 Connecting rail kit: modular 80 (on the right) to ProThermetic tilting (on the left), ProThermetic stationary (on the right) to ProThermetic (on the left) 	PNC 912972		
 Endrail kit, flush-fitting, left 	PNC 913109		
 Endrail kit, flush-fitting, right Endrail kit (12.5mm) for thermaline 80 units, left 	PNC 913110 PNC 913200		
• Endrail kit (12.5mm) for thermaline 80 units, right	PNC 913201		
 Stainless steel side panel, left, H=700 	PNC 913214		
 Stainless steel side panel, right, H=700 	PNC 913215		
 T-connection rail for back-to- back installations without backsplash 	PNC 913227		
 Insert profile D=800mm 	PNC 913230		
• Endrail kit, (12.5mm), for back-to- back installation, left	PNC 913249		
 Endrail kit, (12.5mm), for back-to- back installation, right 			
 Endrail kit, flush-fitting, for back- to-back installation, left 	PNC 913253		
 Endrail kit, flush-fitting, for back- to-back installation, right 	PNC 913254		
 Side reinforced panel only in combination with side shelf, for freestanding units 	PNC 913258		

